RESW Series LED

Construction:

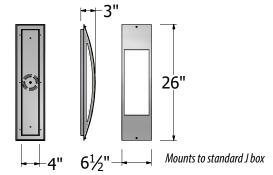
- Durable Steel housing and chassis
- White textured polycarbonate lens with optional decoative front lens

Light Source:


- LED
- Dimming (TRIAC/ELV) to 10%, 120v only

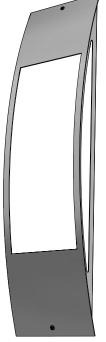
Notes

- Universal mounting pattern with mounting hardware included
- Horizontal or vertical mounting
- ADA compliant
- UL and CUL listed DAMP location
 - Replaceable Module
 - CRI > 90
 - Universal 120/277 volt standard
 - 5-Year Warranty on LED Components



Type:
Job Name:













ORDERING INFORMATION

Example: RESW-626-LED-F2N-2-M13-WTP

RESW

Size	LED					Kelvin	Cage	Finish	Diffuser	Options
		Watts	Source Lumens	Dimming	Energy Star	2 3000K 4 4000K		B1 Satin Black T6 Pewter	WTP White Textured Polycarbonate	DIMLD LED See notes
626-LED	F2N	15	3288	TRIAC/ELV	YES	NL Not Included		W2 Gloss White Z1 Satin Bronze Z3 Text Bronze W1 Yolk W3 Text White B2 Text Black T4 Shimmer Gray M13 Anod Silver W13 Pearl Beige Optional Finishes (see Price List) P2 Brushed Alum P9 Brushed Nickel	Optional Front Diffusers RTA Rapid Textured Acrylic BTA Black Textured Acrylic WLA White Linen Acrylic CTA Chocolate Textured Acrylic	



